

The Economics of Climate Change in East Asia

Republic of Korea Presentation –

Seoul, 18 October 2013

Jörn Brömmelhörster, Asian Development Bank Gordon Hughes, University of Edinburgh

Disclaimer:

The views expressed in this document are those of the author, and do not necessarily reflect the views and policies of the Asian Development Bank (ADB), its Board of Directors, or the governments they represent. ADB does not guarantee the accuracy of the data included in this document, and accept no responsibility for any consequence of their use. By making any designation or reference to a particular territory or geographical area, or by using the term "country" in this document, ADB does not intend to make any judgments as to the legal or other status of any territory or area.

Outline

- The Project
- The impacts of climate change
 Future climate conditions
- Adaptation to climate change
 - Infrastructure, coastal zones & agriculture
- Mitigating climate change
 - Efficient approaches to reducing CO2 emissions
- Strategies that combine adaptation & mitigation
 Opportunities for regional cooperation
- How does this affect Korea?

Part 1

The Project

The First Regional Climate Change Study for East Asia

- Part of a series of ADB projects on the "Economics of Climate Change"
- Objectives
 - (i) Help prioritize adaptation and mitigation in the region
 - (ii) Better understanding of financing needs for adaptation and mitigation in the region
 - (iii) Identify possible areas of regional cooperation, e.g. mitigation and carbon trading, technology transfer, adaptation practices

Close cooperation with institutions in partnering countries

- Domestic workshops on climate change impact and low carbon growth strategies
- Regional workshops to share respective domestic findings and to foster regional cooperation
- Presentation of preliminary findings at COP-17 (Durban, South Africa, 6 December 2011)

Participating Institutions

Japan

- National Institute for Environmental Studies (NIES)
- Institute for Global Environmental Strategies (IGES)
- Mizuho Information and Research Institute

Republic of Korea

- Global Green Growth Institute
- Seoul National University People's Republic of China
- National Development and Reform Commission (NDRC)
- Tsinghua University

Korea International Cooperation Agency (co-funder of the project) together with the ADB

Mongolia

- Clean Development Mechanism Center
- Institute of Meteorology and Hydrology
- University of Science and Technology of Mongolia

Other Participating Institutions

- Massachusetts Institute of Technology, USA
- University of Colorado at Boulder, USA
- University of Edinburgh, UK
- University of Southampton, UK
- International Institute for Applied Systems Analysis, Austria
- Basque Centre for Climate Change, Spain

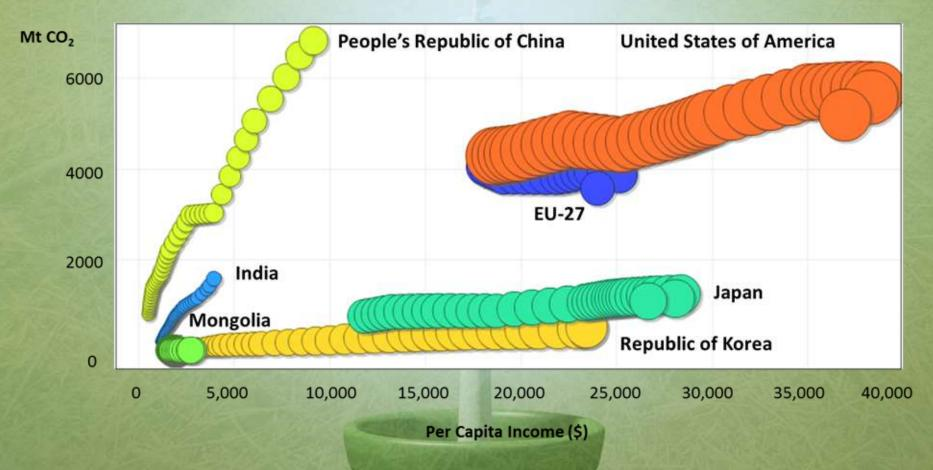
Part 2

The impacts of climate change

Context

- East Asia is critically important to global mitigation efforts.
- The region has made great strides in reducing the energy intensity of its economies
- However, per capita emissions have been increasing in the region.
- The region is also quite vulnerable to some impacts of climate change, particularly those associated with sea-level rise, cyclones, and flooding.
- Countries in East Asia are exposed to a variety of climaterelated natural disasters because of their size and location.
- Climate models project a warmer and wetter East Asia.

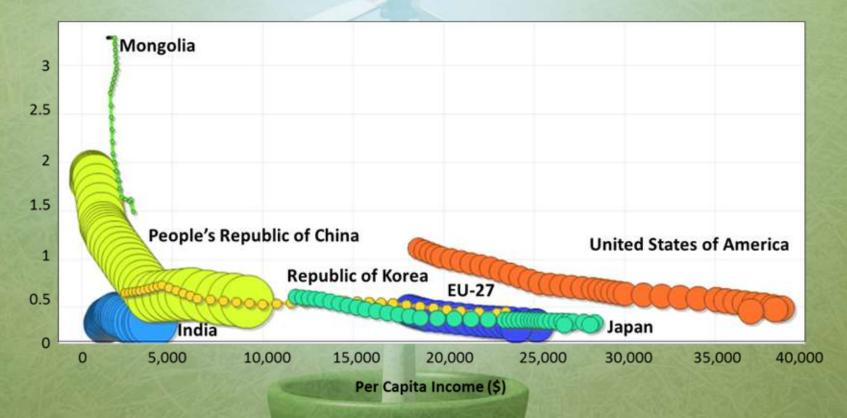
CO2 emissions have increased as countries get richer. In particular, the PRC's emissions have increased to about 7 times their level in 1971



CO2 emissions vs GDP per person, 1971-2009

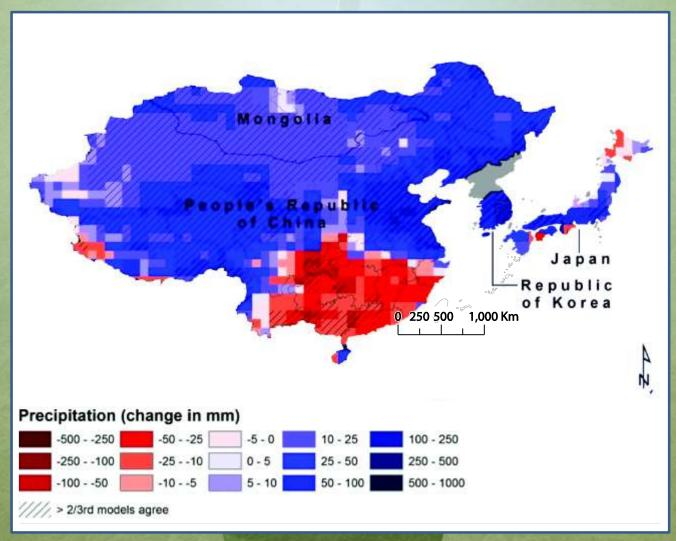
But, emissions of CO2 per \$ of GDP have fallen steadily in most countries but especially in the PRC

kg of CO₂ per Unit of GDP



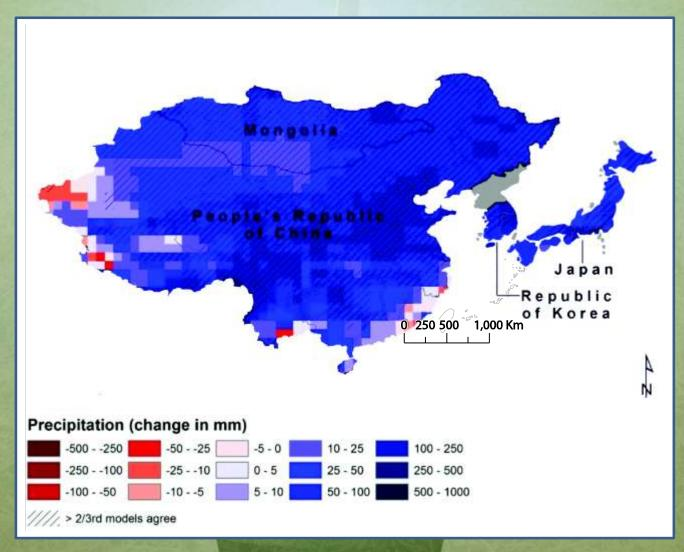
CO2-intensity vs GDP per person, 1971-2009

Annual precipitation is expected to increase by 2050 over most of East Asia with the exception of South-East China



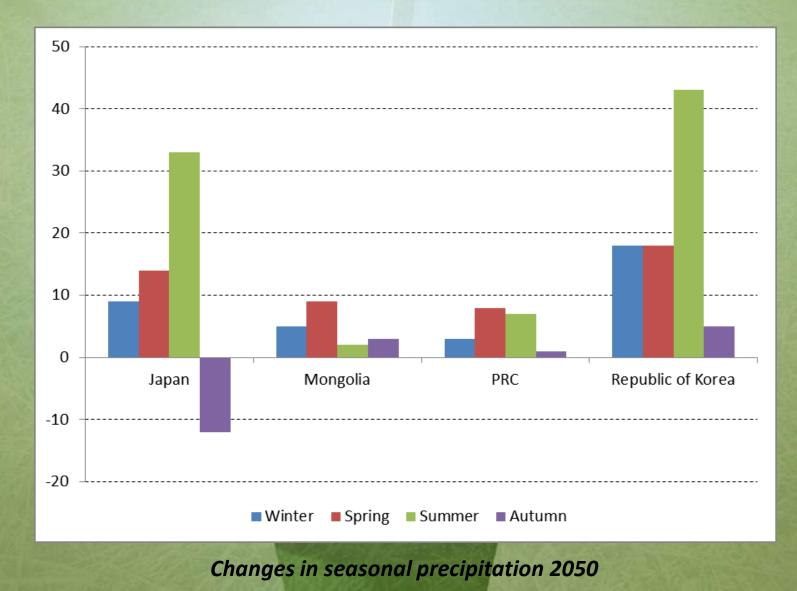
Changes in mean annual precipitation 2050

By 2090 annual precipitation is expected to increase in almost all regions of East Asia

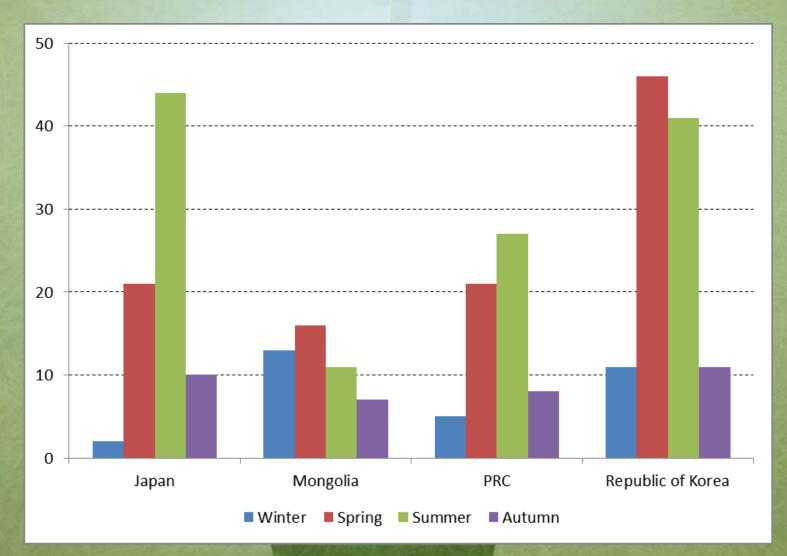


Changes in mean annual precipitation 2090

The increase in rainfall 2050 will be concentrated in spring & summer – especially in Japan and Korea



The pattern of 2050 is reinforced by 2090 with significant increases in precipitation in the spring and summer months



Changes in seasonal precipitation 2090

Defining terms: adaptation and mitigation

- Adaptation covers all actions designed to reduce the impact of climate change that is occurring
 - Planned (ex-ante) adaptation covers investments made in anticipation of climate change
 - Responsive adaptation involves higher spending on maintaining or upgrading assets as they are affected
 - Planned adaptation may be cheaper but the expenditures are earlier and may be based on incorrect assumptions
- Mitigation covers all actions designed to reduce emissions of greenhouse gases

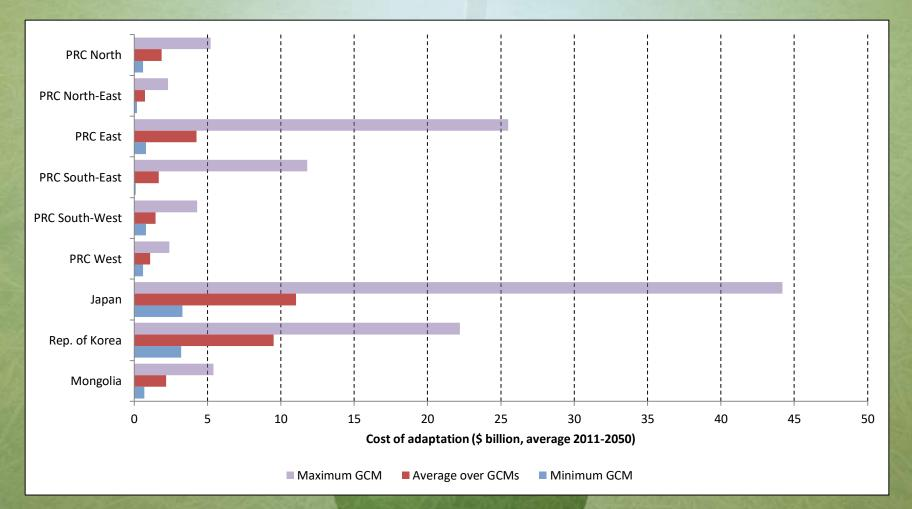
Part 3

Adaptation to climate change

Adaptation in the infrastructure sector

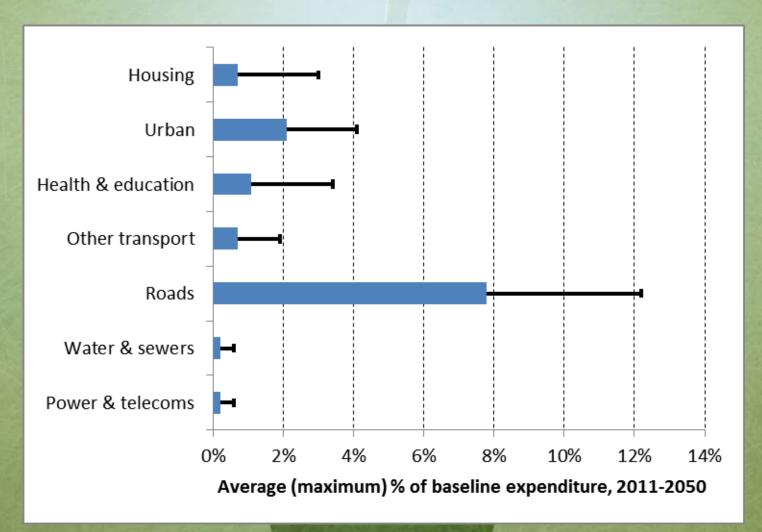
- Costs of adaptation, expressed as a proportion of baseline expenditures, are small in East Asia.
- Mongolia is the country most affected by the variability of adaptation costs.
- Roads have the highest relative costs of climate proofing.
- Even under perfect foresight:
 - Japan and the Republic of Korea should climate proof all infrastructure built from now on.
 - For the PRC, the net benefits of ex-ante adaptation for infrastructure are negative except for roads.

The costs of adaptation vary greatly across climate scenarios, particularly in the PRC East region, Japan and Korea



Costs of adaptation for infrastructure by region/country (\$ billion per year, 2011-2050)

The cost of adaptation is heaviest for roads – 8% of baseline spending on average and up to 12% for the worst scenario



Costs of adaptation for East Asia by sector (% of baseline expenditures, 2011-2050)

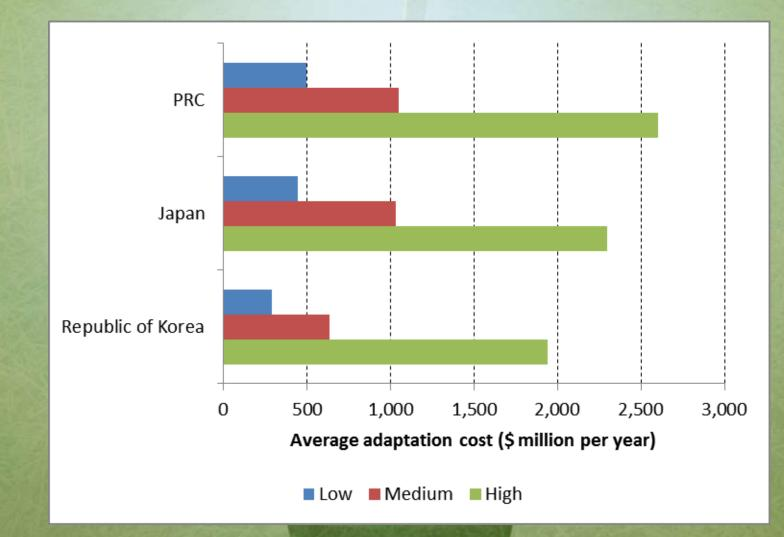
Coping with extreme weather events

- The increase in economic losses due to cyclones may be significant in Japan and the Republic of Korea, but the costs of adaptation are modest.
- The level of protection against cyclones in the PRC seems to be too low.
- The increase in average losses caused by short-term flooding due to climate change in the PRC by 2050 is modest, but there are large variations across climate scenarios.
- The risks associated with cumulative flooding in the PRC, especially in the Yangtze River basin, may increase substantially under a small number of climate scenarios.

Coastal adaptation

- Coastal adaptation, including beach nourishment and the construction of sea dikes, can reduce the economic losses due to sea-level rise by 99%.
- Adaptation costs are dominated by the capital costs of building sea dikes, though the cost of maintaining sea dikes increases over time.
- The cost of upgrading ports in East Asia is about \$400 million per year under the medium scenario with 77% required for ports in the PRC.
- The incremental cost of adapting to climate change in East Asia is \$2.7 billion per year for 2010-2050 under the medium scenario with a range from \$1.2 billion to \$6.8 billion per year over all of the scenarios examined.
- Coastal adaptation to climate change is highly cost effective.

The cost of coastal adaptation is \$0.5-1.0 billion per year for each country in the medium scenario and 2-3 times that in the worst scenario

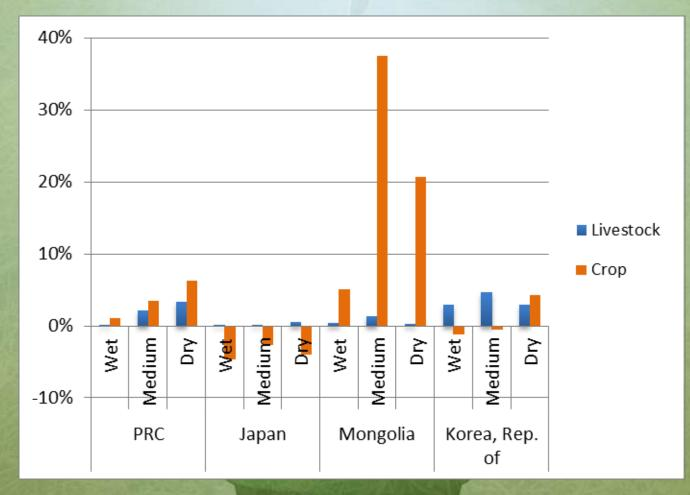


Average cost of coastal adaptation by sea level rise scenario (\$ million per year, 2011-2050)

Climate change and agriculture

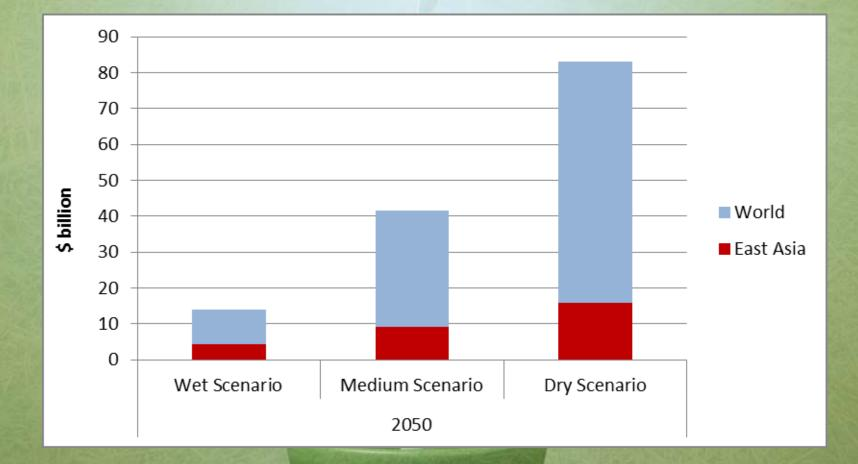
- Allowing for climate impacts on yields, production & trade
 - crop production will increase in 2050 in Japan, the Republic of Korea, and Mongolia.
 - crop production will decrease by 1%–4% in the PRC in 2050.
- Calorie consumption in 2050 will be lower in the PRC and, especially, Mongolia under the worst climate scenario.
- Adaptation takes the form of a consumer subsidy designed to restore the average level of calorie consumption.
 - The cost of adaptation in 2050 for East Asia varies from \$10 billion to \$33 billion depending upon the growth in yields.
 - Adaptation via a consumer subsidy will benefit farmers in the PRC.

The impacts of climate change on agricultural prices in 2050 will be small with the exception of crops in Mongolia



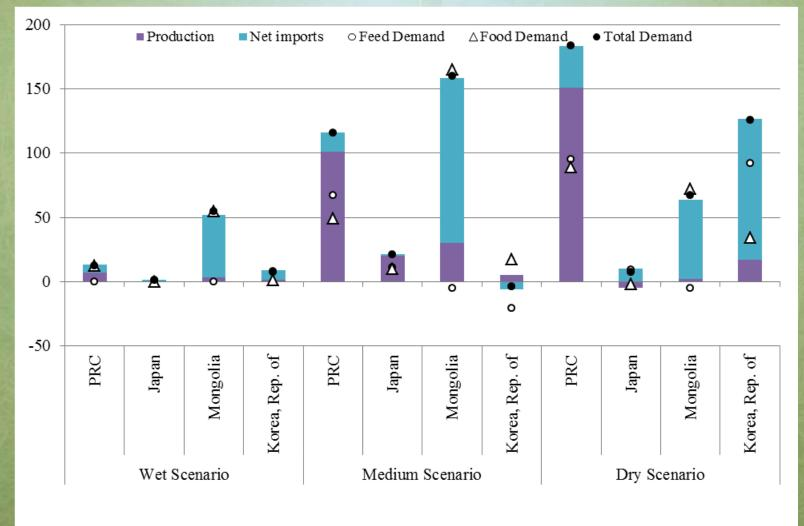
Impact of climate change on agricultural prices in East Asia in 2050

The costs of agricultural adaptation, via a consumer subsidy, may be \$5 - \$15 billion in 2050



Cost of adaptation to climate change for agriculture via a consumer subsidy, 2050

Mongolia will rely on imported food in adapting to climate change, whereas crop production will increase in China

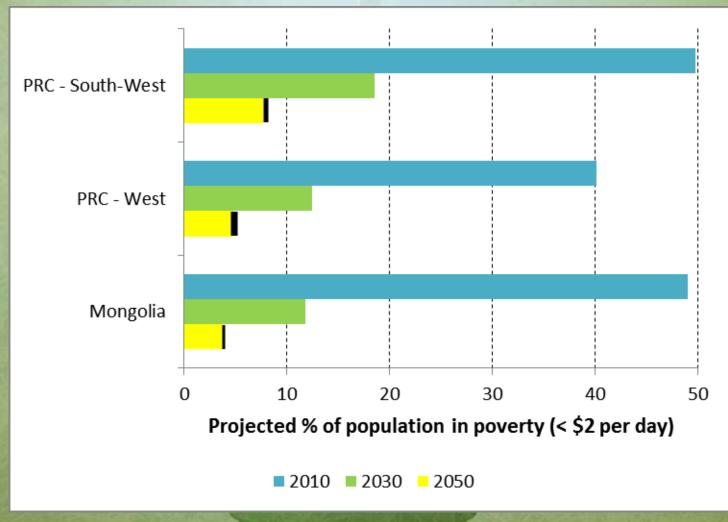


Impact of climate change on crop supply and demand after adaptation in East Asia, 2050

Climate change and poverty

- Rapid economic growth will reduce poverty by over 80% in all of the major regions of the PRC as well as in Mongolia without climate change in 2050.
- Projected increases in precipitation variability due to climate change in the PRC and Mongolia may increase the poverty in the two countries by a very small amount.
- The projected increase in food prices up to 2050 without climate change is likely to result in an overall decrease in rural poverty in the PRC.
- This effect may be partly offset by a reduction in food production due to climate change.

The impact of climate change on poverty indices in China and Mongolia is small relative to the benefits of economic growth



Impact of climate change on poverty, 2050

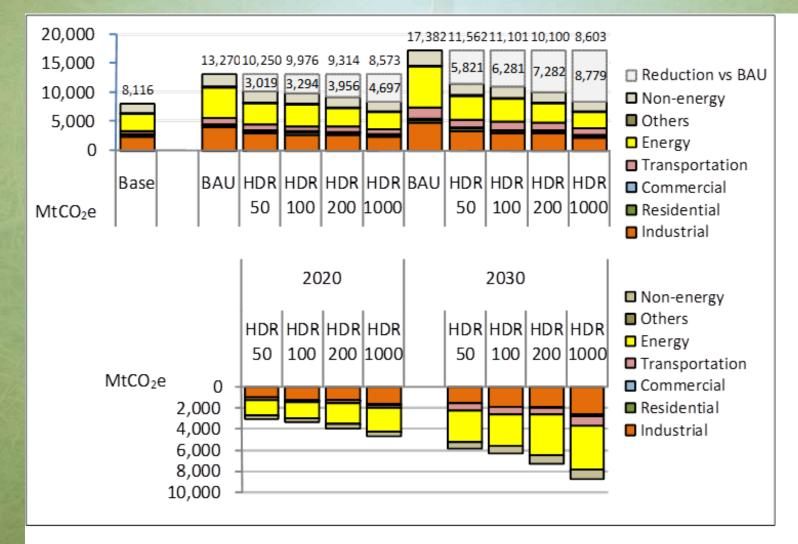
Part 4

Mitigation strategies

Abatement options

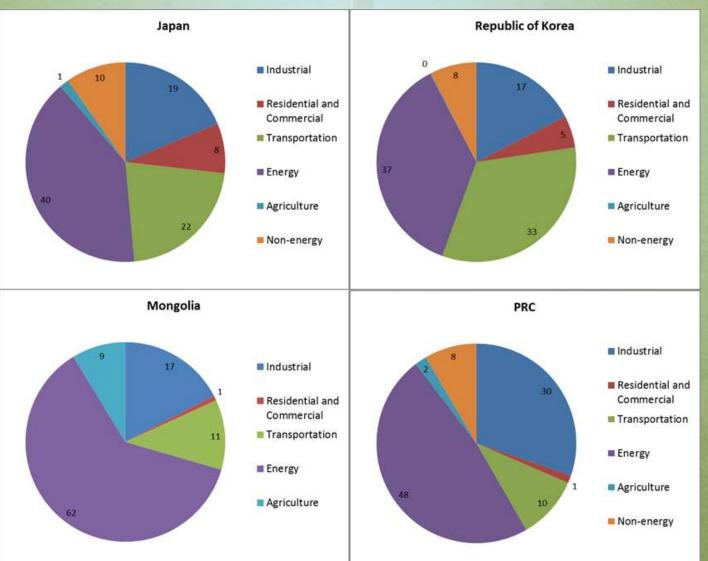
- The maximum abatement potential in East Asia is large.
- About 70% of the abatement potential has a marginal abatement cost of less than \$100 per tCO₂e.
- Some of the abatement options in East Asia are "win-win" i.e. they have a negative abatement cost.
- A 5-year delay in reducing emissions from the power sector in the PRC lowers potential abatement by up to 15% in 2030.
- Mitigation efforts in the PRC will reduce its dependence on imports of coal and oil, but will increase its dependence on imports of gas.
- Mitigation can reduce health costs from air pollution.
- A regional carbon market would be cost-effective in East Asia.

CO2 emissions in the PRC in 2030 can be reduced by more than 33% at a cost of \$100 per tonne



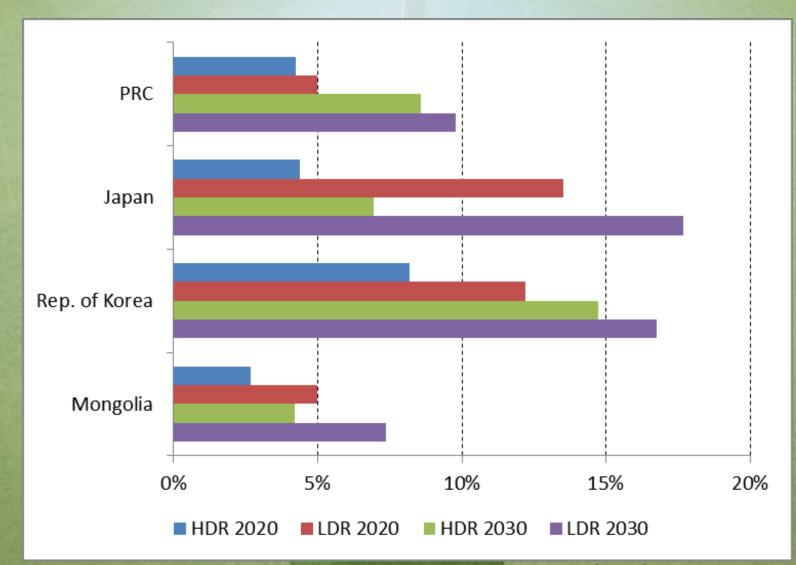
Emissions and abatement potential for PRC (Million tonnes CO₂-equiv, high discount rate)

The main opportunity to reduce emissions in East Asia is in the power sector followed in the PRC by the industrial sector



Composition of abatement potential in 2030 (High discount rate, MAC < \$1,000 per tCO₂e)

"Win-win" (negative cost) abatement could reduce CO2 emissions by up to 10% in the PRC and up to 18% in Japan and Korea



Negative cost abatement as % of Business As Usual (BAU) emissions

Opportunities for low cost abatement include advanced coalfired power plants, gas furnaces, vehicles using gas, more efficient lighting and electric motors

Japan		Korea, Rep. of	PRC	Mongolia
High	[E] Photovoltaic, hydro [I] Boiler (renewable) [T] Hybrid car (dieselgas) [RC] Gas/coal stove/coal boiler (space heating)	[E] Photovoltaic, wind power 3 [I] Boiler (renewable) [RC] Gas/coal stove/coal boiler (space heating)	 [E] Hydro, wind power 3, wind + storage [I] Boiler (renewable) [T] Hybrid car (gas, diesel)/bus, efficient gas car [RC] AC, biomass/coal stove/coal boiler (space heating) 	 [E] Hydro, wind + storage [I] Boiler (renewable) [T] Hybrid truck/car (gas, diesel)/bus, efficient gas car [RC] AC, biomass/coal stove/coal boiler (space heating)
\$100				
Mid	[E] Biomass, wind power, &s (NEW, 1,700) [I] Efficient gas furnace [T] Biofuels	 [E] Biomass, wind power 2, coal (SC + CCS) [I] More efficient steel processes [T] Biofuels, hybrid bus 	[E] Gas (NEW, 1,700), wind power 2 [I] More efficient steel processes [T] Biofuels	 [E] Coal (SC + CG), wind power, gas (NEW, 1,700) [I] More efficient steel processes [T] Biofuels [RC] Gas stove (space heating)
\$0				
Low	 [E] Coal (SC + CCS) [I] Efficient gasfurnace, advanced motors [T] Efficient truck/ bus, natural gas truck, efficient rail [RC] CFL, FL lighting 	 [I] Efficient gas furnace [T] Efficient truck, hybrid truck/car (gas, diesel, efficient rail [RC] CFL, FL lighting 	 [E] Coal (USC + CCS) [I] Advanced motors [T] Natural gas trucks, efficient trucks, efficient rail [RC] CFL, FL lighting 	[I] Advanced motors [T] Efficient/electriorail, efficient trucks (RC] CFL, FL lighting

Ranking of abatement options by country (High discount rate, MAC < \$1,000 per tCO₂e)

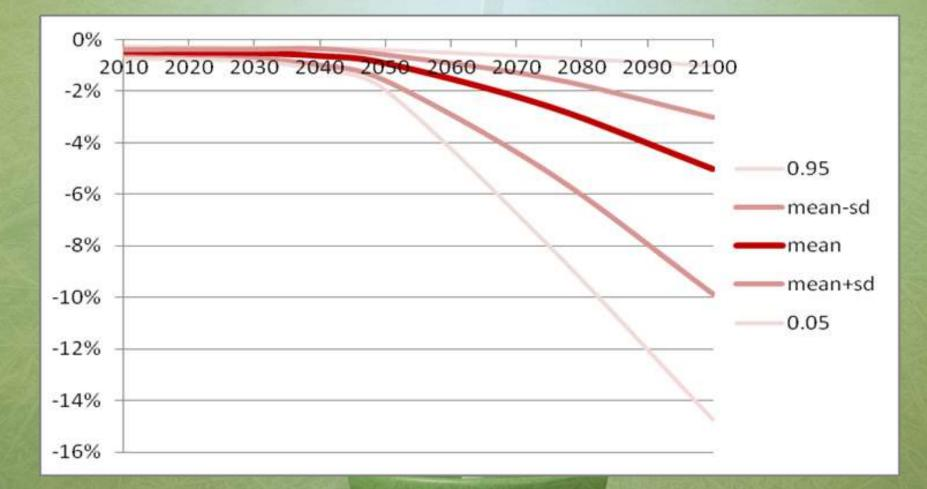
Part 5

Policy Responses

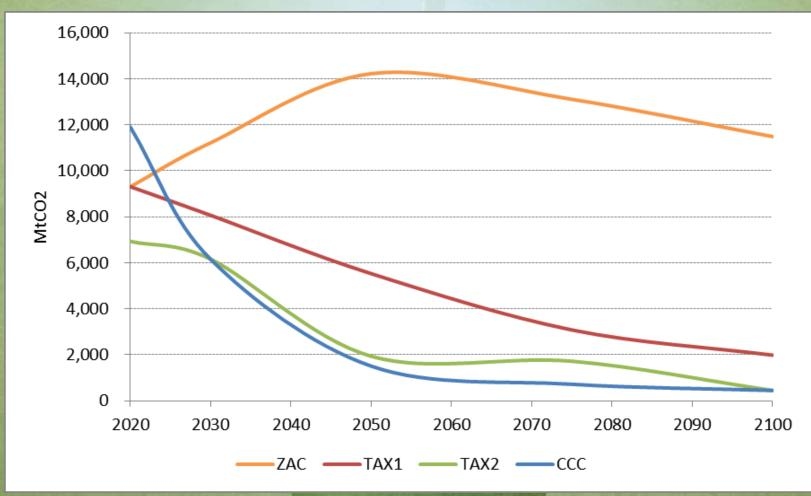
Developing a long term strategy

- Under the BAU scenario the average losses in East Asia due to climate change could amount to 5.3% of GDP by 2100.
- Adaptation can reduce the damage due to climate change but it is not sufficient to reduce the expected cost of climate change to a low level.
- Reliance upon zero cost reductions will not prevent emissions from increasing substantially from 2020 to 2050.
- Alternative paths for reducing emissions can be derived by reference to targets for emissions and the concentration of greenhouse gases, or by setting maximum values for the marginal abatement costs which increase over time.
- Any policy strategy to address climate change has to combine mitigation and planned adaptation as well as taking into account residual damage costs

Doing nothing about climate change could cost 5% of East Asia's GDP but with a very high uncertainty



Uncertainty about damages due to climate change with no adaptation (% of GDP for East Asia) Relying upon negative cost abatement is not sufficient. Putting a price on carbon that increases gradually over time (TAX1 / TAX2) can get close to the Copenhagen scenario by 2100



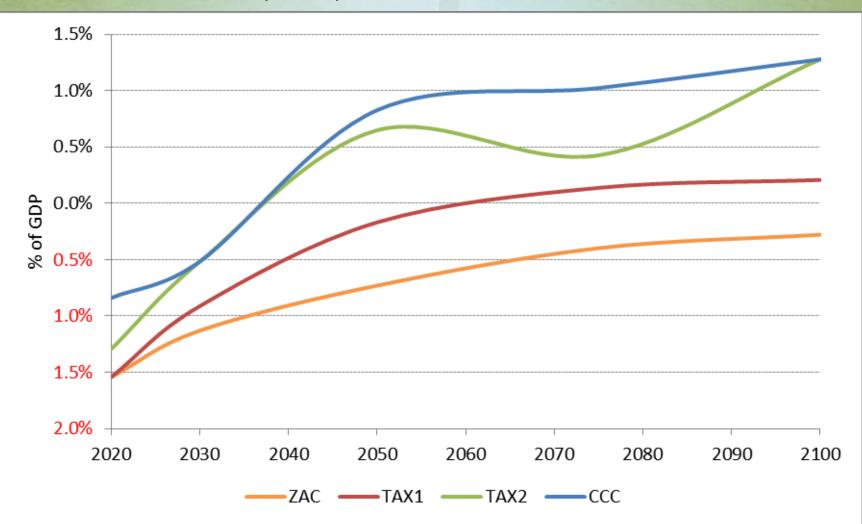
Total energy-related emissions of CO_2 for East Asia under alternative strategies (million tonnes of CO_2)

Adapting to projected climate conditions in 2100 should cost less than 1% of GDP for East Asia, but residual damage might still be up to 2% of GDP with a reduction in CO2 emissions

Emission Scenario	Adaptation Targets	Average Annual Cost of Planned Adaptation		90% Confidence Range for Cost of Planned Adaptation (% GDP)		Residual damage in 2100
		\$ billion	% GDP	Low	High	(% GDP)
A. Adaptation to 2050 climate						
BAU	2.5° C, 0.30 m SLR	77	0.2	0.1	0.4	2.3
ZAC	2.3° C, 0.30 m SLR	71	0.2	0.1	0.4	1.2
TAX1	2.2° C, 0.30 m SLR	68	0.2	0.1	0.3	0.9
TAX2	2.1° C, 0.30 m SLR	64	0.2	0.1	0.3	0.6
ССС	1.7° C, 0.26 m SLR	51	0.1	0.1	0.3	0.2
B. Adaptatio	n to 2100 climate					
BAU	4.5° C, 0.70 m SLR	140	0.4	0.2	0.7	1.6
ZAC	4.0° C, 0.65 m SLR	124	0.4	0.2	0.6	0.8
TAX1	3.3° C, 0.60 m SLR	102	0.3	0.1	0.5	0.7
TAX2	3.1° C, 0.60 m SLR	97	0.3	0.1	0.5	0.4
CCC	2.5° C, 0.55 m SLR	76	0.2	0.1	0.4	0.1

Cost of planned adaptation for East Asia (Average costs as % of GDP)

Combining adaptation with mitigation using an increasing carbon price can keep the net cost of responding to climate change below 0.5% of GDP (TAX1)



Total costs of mitigation strategies for East Asia (% of GDP)

Setting aside opportunities for negative cost abatement there is a trade-off between adaptation and mitigation. The best option is to act early, combining both adaptation and mitigation.

Emission Scenario	Average annual costs as % of GDP of					
	Mitigation	Adaptation	Residual Damage	Total		
A. Adaptation to 20	50 climate					
BAU	0.0	0.2	1.2	1.4		
ZAC	0.0	0.2	0.6	0.8		
TAX1	0.4	0.2	0.5	1.0		
TAX2	0.9	0.2	0.3	1.4		
ССС	1.1	0.1	0.1	1.3		
B. Adaptation to 21	00 climate					
BAU	0.0	0.4	0.8	1.2		
ZAC	0.0	0.4	0.4	0.8		
TAX1	0.4	0.3	0.4	1.0		
TAX2	0.9	0.3	0.2	1.4		
ССС	1.1	0.2	0.1	1.4		

Combining mitigation and adaptation in East Asia (Average costs as % of GDP)

Climate policies

- Countries in East Asia have adopted and are implementing ambitious policies and programs to address climate change
- Climate change policies and programs in East Asia have some common strengths.
- Market arrangements to price carbon, via either carbon trading or carbon taxes, remain underdeveloped.
- The scale of funding for research and development and the level of innovation mean that Japan, the Republic of Korea, and the PRC are well-placed to develop new low-carbon technologies.
- There are a number of possible areas of regional cooperation, most notably a regional emissions trading scheme.

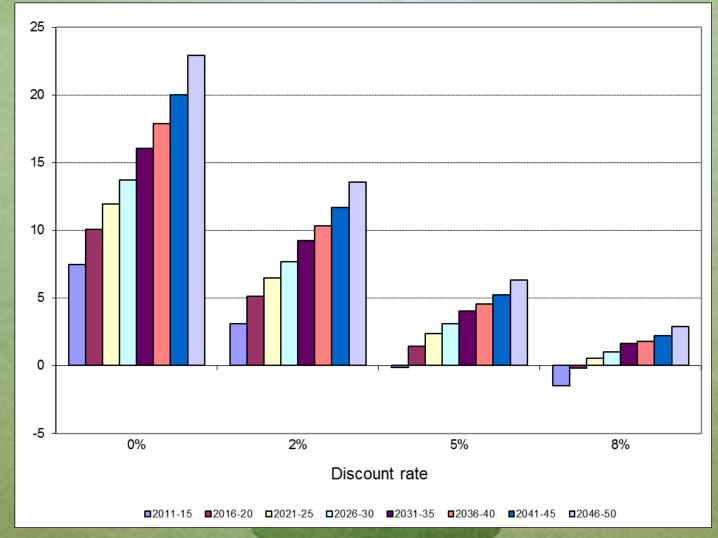
Regional cooperation to reduce emissions

- Develop a regional emissions trading scheme
 - The benefits of pooling emission reductions through a trading scheme should be large
- Pool expertise in planning adaptation
 - Provide support to Mongolia for adaptation
- Create an East Asian climate network
 - Current initiatives could be expanded to enhance the benefits of cooperation in collecting and analysing information and experience
- Promote more accurate and transparent reporting of climate and emissions data

Part 6

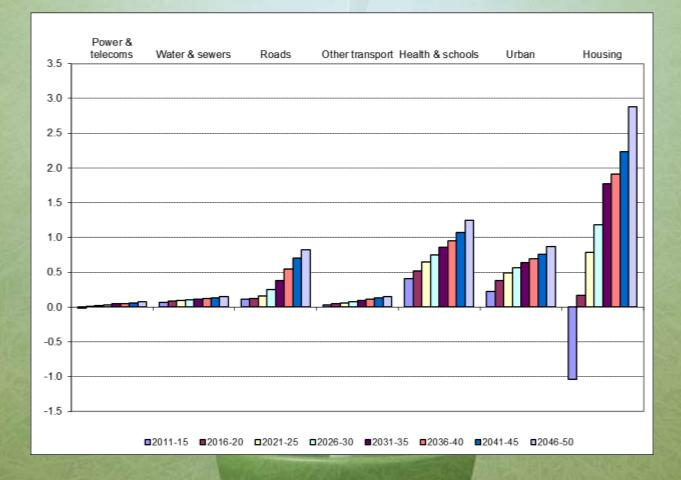
Climate change in the Republic of Korea

Planned adaptation (climate-proofing) for all infrastructure in Korea is justified at discount rates up to 8%



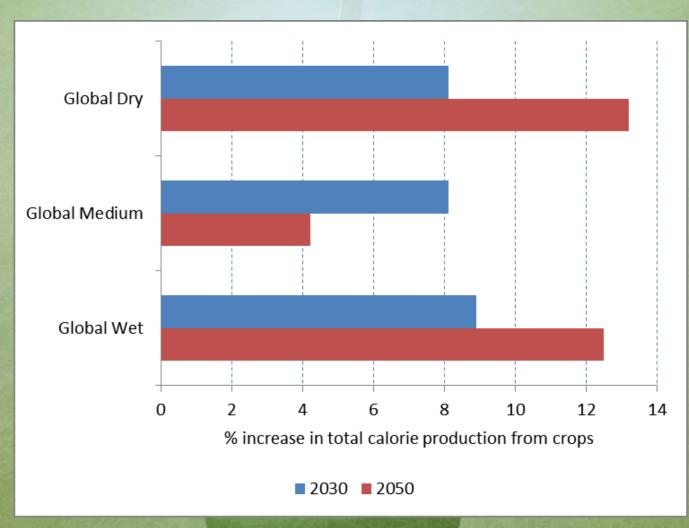
Net benefits of planned adaptation for all infrastructure by discount rate (\$ billion)

The priorities for climate-proofing in Korea are social & urban infrastructure plus housing



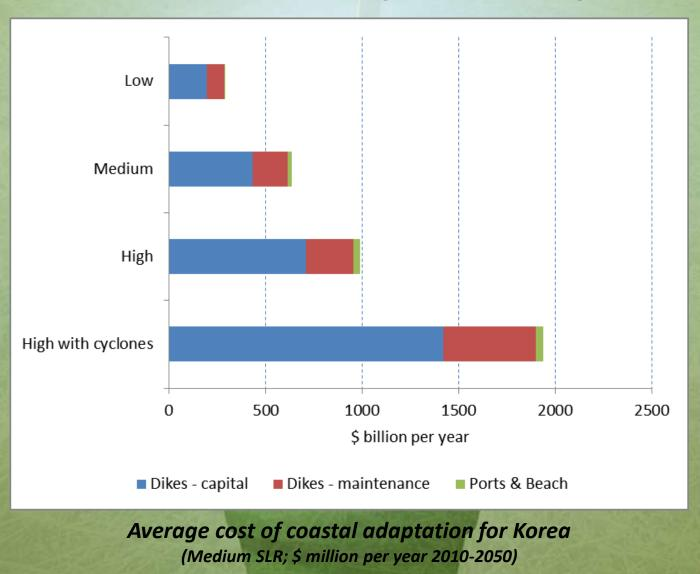
Net benefit of planned adaptation for Korea by sector (\$ billion, discount rate 5%)

Total crop production will increase by 4-13% up to 2050

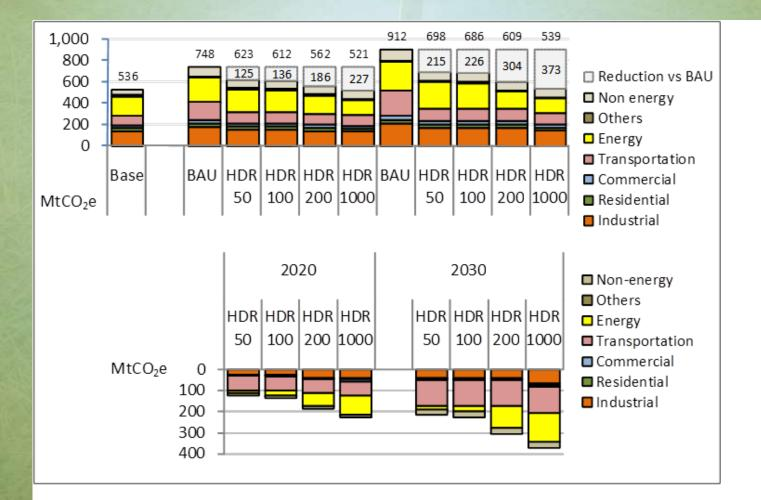


Increase in crop production for Korea by climate scenario

The cost of coastal adaptation is up to \$2 billion per year Almost all of the cost is for building & maintaining sea dikes.

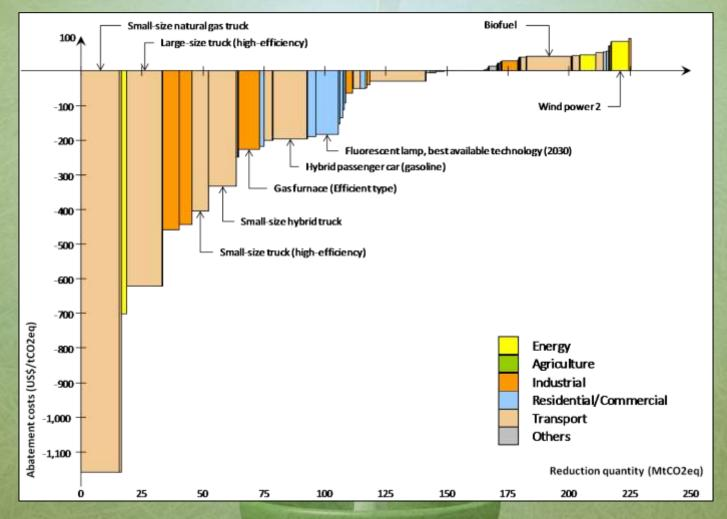


There is an abatement potential of 40% by 2030. But costs rise very greatly above 25% abatement.

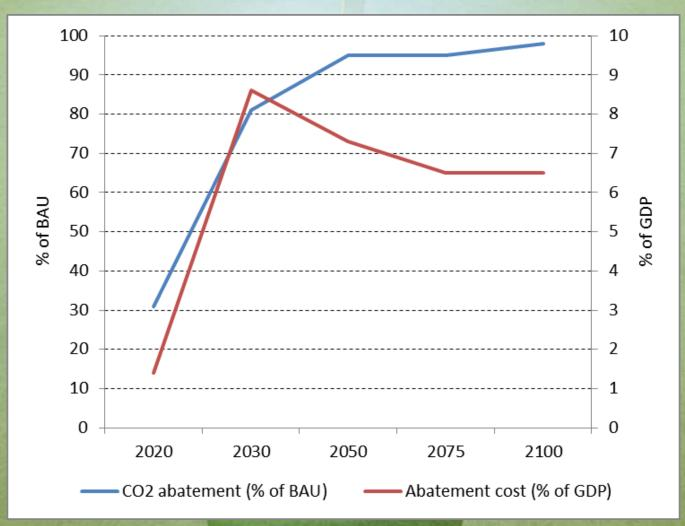


Abatement potential for Korea in 2030 (High discount rate, ceiling \$1000 per tCO2e)

The main opportunities for zero and low cost abatement are in transport and industry

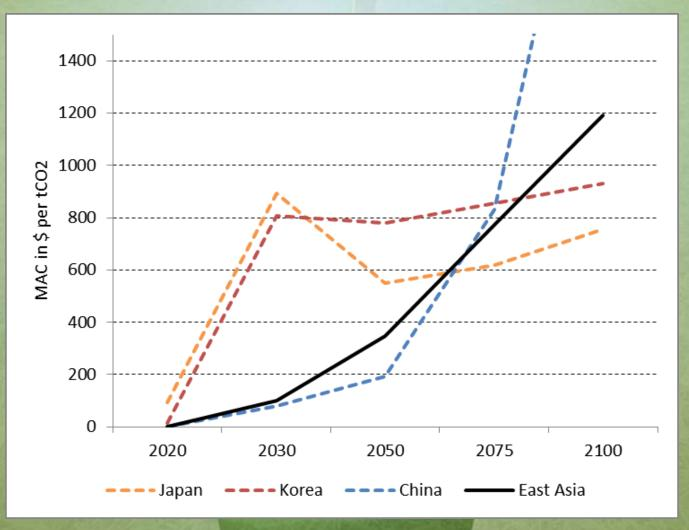


Marginal abatement cost curve for Korea in 2030 (High discount rate, ceiling \$100 per tCO2e) The costs of meeting the Copenhagen-Cancun scenario rise very sharply after 2020 and are 6-8% of GDP



Abatement targets and costs under the CCC scenario for Korea

Marginal abatement costs differ widely across countries. The savings from implementing an East Asia pool may be large.



Marginal abatement costs under the CCC scenario with or without East Asia pool (\$ per tCO₂)

Summary messages: East Asia

- The cost of adapting to climate change are outweighed by the cost of inaction.
- Adaptation and mitigation policies should not be examined in isolation. Strategies must consider the combined effects of mitigation and planned adaptation.
- Up to 20% of the mitigation potential in the region generates a positive economic return without consideration of climate change.
- Regional cooperation pays dividends. Pooling emission targets via a regional carbon could reduce overall costs by 25% - or more.

Summary messages : Korea

- Each country must examine and plan for their specific circumstances.
- The priorities for Korea are:
 - Climate-proof infrastructure including housing
 - Increase wind standards by 5 m/s
 - Invest in coastal protection
 - Abatement in transport and industry
- The costs of meeting abatement targets may be high
- The potential benefits from participation in an East Asia CO₂ pool would be substantial

THANK YOU!



ありがとうございます

감사합니다.

Баярлалаа

For further questions, pls contact: Jörn Brömmelhörster, Asian Development Bank (jbrommelhorster@adb.org)